






IM-130ANE-HC / IM-130ANE-HC-23 CUBE ICE MAKERS



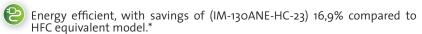




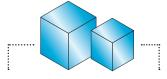
R290

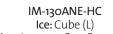
Key Features

The IM-130ANE-HC and IM-130ANE-HC-23 are modular cube ice makers, which utilise Natural Refrigerant R290.



- Members of the Emerald Class, Hoshizaki's new range of climate friendly ice makers.
- Can produce up to 125 kg of cube ice per 24 hours respectively (AT.10°C.WT.10°C).
- Unique ice making system that has an automatic rinse cycle. After every new batch of ice, the water reservoir drains and refills with fresh water. System comes with a magnetic water pump that has no direct coupling, which prevents any leakage.
- Closed water circuit offers the ultimate contamination protection, by reducing the number of points at which impurities can enter the ice making process.
- Electronically controlled to ensure an optimised ice making process under varying circumstances without the need for physical adjustments. Quality of ice is always consistent.
- Easily cleanable air filter allows end-users to carry out routine cleaning schedules. Extends product life expectancy and reduces the frequency and costs of maintenance call-outs.
- Stainless steel exterior with integrated door handles provides a hygienic and high quality finish.
- Based on Internal comparative study. Please contact your local sales branch to find out more.





IM-130ANE-HC-23 Ice: Cube (M) **Size:** Approx. 28 x 28 x 32mm **Size:** Approx. 28 x 28 x 23mm



Available Models

Model	Air Cooled	Water Cooled
IM-130ANE-HC	~	
IM-130ANE-HC-23	~	

Bins

Model	Type of Bin	Max. Bin Capacity approx.	
B-301SA		144kg	
B-501SA, Top Kit - TK 8 D	Modular	217kg	
B-801SA, Top Kit - TK 8 D + TK 18 D		348kg	

Production

Model	Ice Production per 24h approx.	Temperature	Ice Production per Cycle approx.	Water Consumption per 24h approx.
IM-130ANE-HC	125kg 110kg 95kg	AT.10°C, WT.10°C AT.21°C, WT.15°C AT.32°C, WT.21°C	1.8kg / 80 pcs	0,52m³ 0,23m³ 0,20m³
IM-130ANE-HC-23	100kg 95kg 83kg	AT.10°C, WT.10°C AT.21°C, WT.15°C AT.32°C, WT.21°C	1.3kg / 80 pcs	0,66m³ 0,30m³ 0,24m³

For more information visit our website at www.hoshizaki-europe.com







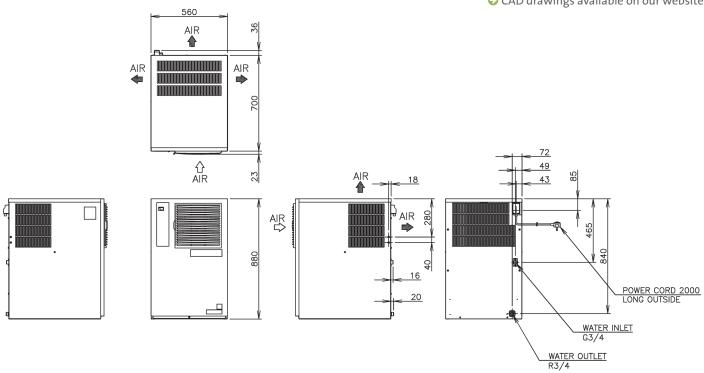




IM-130ANE-HC / IM-130ANE-HC-23 CUBE ICE MAKERS

Leading Naturally

CAD drawings available on our website



Specifications

	IM-130ANE-HC	IM-130ANE-HC-23
Dimensions W x D x H (mm)	560 x 700 x 880	560 x 700 x 880
AC Supply Voltage	1/220-240V 50Hz	1/220-240V 50Hz
Electric Consumption (AT.32°C, WT.21°C)	635W	635W
Heat Rejection (AT.32°C, WT.21°C)	1310W	1310W
Refrigerant Charge	R290/110g	R290/110g
Isolation	Polyurethane	Polyurethane
Weight Gross / Net	79kg / 68kg	79kg / 68kg

Operation Requirements

Ambient Temperature	1 - 40°C
Water Supply Temperature	5 - 35°C
Water Supply Pressure	0,7 - 7,8 bar (0,07 - 0,78MPa)
Voltage Range	Rated Voltage ± 6%

Accessories

Ice chute	
Scoop	
Installation Kit	





UK Office

2 The Technology Centre London Road Swanley Kent BR8 7AG United Kingdoms

T: +44 (o)845 456 o585 F: +44 (o)132 283 8331 uksales@hoshizaki.co.uk www.hoshizaki.co.uk T: +44 (o)132 261 6900 F: +44 (o)132 261 6901 info@gramuk.co.uk www.gramuk.co.uk

Hoshizaki Europe B.V. Headquarters

Keienbergweg 50 C/D 1101 GC Amsterdam The Netherlands T: +31 (0)20 6918499 F: +31 (0)20 6918768 www.hoshizaki-europe.com www.gram-commercial.com